STATE OF EMAIL REPORT

THE PAST YEAR HAS BROUGHT MANY CHANGES TO THE EMAIL WORLD.

Email marketing is more powerful than ever. With a return on investment (ROI) of **38-to-1** on every dollar invested, it has the highest ROI among digital marketing channels. And people actually want to receive email. **72%** say they prefer companies to communicate with them via email over any other channel.

So not only does email have the highest ROI, but it's people's preferred method of communication, too. Are you maximizing your investment in this highly valuable channel?

To succeed in email, you must send relevant messages and provide your subscribers with a **functional email experience**. This means eliminating friction that can degrade the effectiveness of your messaging, erode the subscriber experience, and ultimately damage your brand image.

Achieving this goal is complicated by the fact that email is constantly evolving. In 2015 alone, the email industry saw:

- The addition of numerous new email apps, including the Outlook app for iOS and Android, Apple Watch, and Outlook 2016
- Several email client updates, such as Gmail's new "block" option and Yahoo! Mail adding support for media queries
- Deliverability news, like Google launching Gmail Postmaster Tools

In the 2016 State of Email Report, we dive into major innovations from the past year, providing insights and action items for email marketing professionals. Plus, we take a look at market share stats across desktop, mobile, and webmail inboxes.

By the end, you'll be positioned for email success throughout 2016. Happy emailing!

Chapter 1

NEW EMAIL CLIENTS, APPS & OPERATING SYSTEMS

Outlook app for iOS and Android

In January 2015, Microsoft launched Outlook for Android and iOS phones and tablets. These apps were created to provide professionals with an email platform while they're away from their computer.

As <u>Microsoft</u> explains, "The new Outlook app brings together the core tools you need to get things done—your email, calendar, contacts and files—helping you get more done even on the smallest screen."

•	
.⊪ 🦟 🕸 🖲 🔍 🔚	9:50
INBOX Contoso	All \sim
Me, Brenda Re: Great News! Thanks for sharing! What a great opportunit	<i>(</i>) 6:22a
Yesterday	
Samuel, Grace Tomorrow's Plan The group has decided to meet at Louie's.	5:45p
Lilly Chandler Possible Job Reference I'm hoping you'd be able to give me a prof	4:13p
Priscilla Cervantes Re: Fantastic Magazine Article Thank you for sending the link! I agree, the a	! 4:11p
[Draft] Grace Cole, Samuel Lamb Take a look at this when you have a chance The designer is coming to the store to review	3:32p
Isabelle Taylor, Grace Cole Invitation Proof	Ø
iii + ∧ C ≔	

ORGANIZATION OF EMAILS

The Outlook app splits messages into two groups: Focused and Other. Over time, Outlook learns who users normally interact with and adds those emails to the Focused group for quick access.

Users also have the ability to manually move emails to the Focused or Other group, and choose whether all future mailings from that sender will go into a specific group.

For users who are overwhelmed by the amount of email in their Focused group, the Outlook app offers a "Schedule" feature that temporarily removes email from the user's inbox until a chosen time. This enables users to triage their inboxes without letting important messages fall through the cracks.

••••• AT&T 穼	3:30 PM		78% 🔳
\leftarrow		•••	
Daily Skimm: I Unsubscribe	() Schedule		
	Move to F	ocused Inb	ox
theSkim To laurer 6:32 AM	Move		
View mo	Mark Unr	ead	
Is this email no	Print Con	versation	
SHARE TH	lis ♥ s	HARE THIS	S f
Skir	theSkir		
Skimm'd aff	er the (crowde	ed) avm. W	/ith
this playlist.		<i>a) gym 1</i>	
4	«	\rightarrow	
Mail Calend	dar Files	O People	Settings

ACTION ITEM: SEND RELEVANT EMAILS

With the organization of emails into Focused and Other, subscribers will find it even easier to pass up marketing emails. Send relevant, useful, and timely messages. Relevant content engages subscribers, building trust in your brand and the emails you send. Over time, subscribers receiving valuable content scan their inboxes looking for messages from brands they trust.

And, if you're sending relevant emails and have highly-engaged subscribers, then you may find your emails landing in the coveted Focus group. In contrast, marketers who aren't sending relevant messaging might find that their emails are more easily ignored in the Other group.

•••• AT&T 奈	4:31 PM	77% 🗖
	INBOX lauren.smith.t@gmail.com	
Focused		+ Filter
lf you're h	v d is the new Iceland naving trouble viewing this e. January 05, 2016 30 Rea	
Where to	Fable Iown south (way, way soutl eat, drink and shop in Sou Nother City Read online Ph	uth
Blue Man Last Call	aster Performer Alert Group at the Charles Play Performer Alert Jan 05, 20 ay Real Tickets. Unreal Exp)16 Just
Is this em	m nm: Right on top of that, R nail not displaying correctly rowser. SHARE THIS SHAR	/? View it
Fresh line	only White Sale? Think aga ens, furniture, and more for sale now. MY ACCOUNT S	r the new
PureWov	M	Monday
Mail (5 Eles Peop	settings

THE INBOX VIEW

The Outlook app displays the sender name, subject line, and two lines of **preview text** in the inbox.

ACTION ITEM: OPTIMIZE FOR THE INBOX

0

Your from name should be trustworthy and recognizable to your subscribers, and your subject line and preview text should work together to encourage an open. Since two lines of preview text display in this app, provide enough copy to ensure that messages like "view as webpage" aren't displayed in the inbox.

0

PREVIEW YOUR INBOX VIEW

How does your email look in the inbox? Get a Checklist of improvements to ensure your subject line, from name, and preview text are optimized.

Run a Checklist →

Already have an account? Login

Email rendering

Brian Graves, UI Team Lead at DEG, found that email in the Outlook app is a <u>vast improvement</u> over what we've typically seen from Outlook clients. It has great support for HTML and CSS techniques, including:

Animated GIFs
 Web fonts
 CSS animation
 Media queries

SUPPORTS DIVS

While the Outlook app doesn't support semantic layouts, it does support divs. This is big news—Nontable-based layouts can finally be achieved in an Outlook client.

ACTION ITEM: EXPERIMENT WITH ADVANCED DESIGN TECHNIQUES

The Outlook app has great support for CSS and HTML, which means it's now fertile ground for experimentation with advanced techniques. You can experiment with CSS animation, web fonts, and more. However, be sure to plan proper fallbacks for subscribers viewing in less advanced clients.

DISPLAYS IMAGES BY DEFAULT

While images are **blocked automatically** in Outlook desktop clients, the Outlook mobile app displays images by default. You can rest assured knowing that your designs are displaying as intended.

ACTION ITEM: KEEP AN EYE ON YOUR ANDROID OPEN RATES

In order for opens to be tracked, images must be downloaded. With the addition of the Outlook app to the Android email fleet, Android now has an additional client that downloads images by default. As a result, you may see an uptick in Android opens

DOES NOT SUPPORT HTML5 VIDEO

HTML5 video is not supported in this client.

ACTION ITEM: RETHINK YOUR VIDEO STRATEGY

If you're relying on HTML5 video to play media in your email, you may want to rethink your strategy. Using an animated GIF or still image with a play button that links out to the hosted video is a great option.

Apple Watch

In April 2015, the Apple Watch was launched. The addition of wearables to the email app fleet was inevitable—and it's bringing with it some <u>major</u> <u>implications</u> for email marketers.



3:26

This message contains elements Apple Watch can't display. You can read a text version below.

30% Back

PLAIN TEXT DISPLAYS FOR MARKETING MESSAGES

When Apple Watch detects remote or linked images in an email, the plain text version is displayed—but only after a lengthy warning: "This message contains elements Apple Watch can't display. You can read a text version below."

< Auction	3:24
4/24/15	12:09 PM
The full v this mess	ersion of sage isn't
this mess	

Watch. But you

can read it on

your iPhone.

When a message hasn't been sent in **multi-part MIME**, or the plain text version is missing, a warning displays: "The full version of this message isn't available on Apple Watch. But you can read it on your iPhone."

ACTION ITEM: OPTIMIZE YOUR PLAIN TEXT EMAIL

The debut of the Apple Watch makes it absolutely clear that marketers must continue to not only send multi-part MIME messages containing a **plain text** alternative, but to optimize that plain text alternative for wearables like the Watch.

Also note that special characters, extra spaces, and other formatting tricks reserved for desktop plain text consumption translate very poorly to the Watch's 38mm screen. 5:03

~~~~~~~~~~~~

~~~~~~~~~~~~~

~~~~~~~~~

SPEND \$150, GET 25% OFF. SPEND \$200, GET 30% OFF.

# ACTION ITEM: INCLUDE AN ADDITIONAL HTML PART IN YOUR MESSAGE

There is also a more advanced option to add a third part to your message: **text/watch-html.** By including this additional part and specifying the Content-Type as "text/watch-html," the Watch will display the text/watch part instead of the plain text part when the HTML part is unsuitable. However, be sure to check with your ESP before adding the Watch part—all ESPs do not support it (yet!).

Your emails can look better with this technique, but it's still fairly limited. The simplest way to think of the Watch's HTML support is text-decoration only. Nicer formatting is possible, but you should not expect the ability to re-create a full multi-column layout. It's essentially plain text with some rich content support.

## SEND YOURSELF A WATCH-OPTIMIZED EMAIL

PutsMail lets you send a test email to any address without an ESP. It also has support for watch-html.

#### Start a test →



# LINKS ARE DISABLED

While addresses and phone numbers are tappable—and launch Maps or connect to your phone to make a call, respectively—all other links are disabled. The disabled links are displayed with grayed out text.

#### ACTION ITEM: FOCUS ON SHORT, SIMPLE CALLS-TO-ACTION

If your audience includes tech early adopters and potential Watch users, de-emphasize or remove links in your plain text version.

Generic plain text messages that only link to the web or online version

of an email will only serve to frustrate Watch users since web browsing isn't possible.

Instead, focus on short, simple messages with strong calls-to-actions (CTAs) reinforcing brand value. You might also try to encourage users to act via their iPhone or desktop computer.

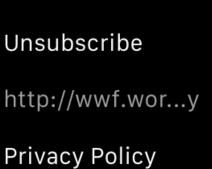
## **OPEN & CLICK TRACKING IS NOT POSSIBLE**

Open tracking relies on a 1×1 tracking image loading in the subscriber's inbox. Since most emails on the Watch default to plain text, these open tracking pixels are not displayed or loaded. In addition, clicks will not be tracked since there is no web browser.

#### ACTION ITEM: FIND ALTERNATIVE SUCCESS METRICS

Marketers will need to get creative with alternative success metrics, and encourage other types of interaction. Tallying the number of calls that come from an email is a great example of an alternative success metric.



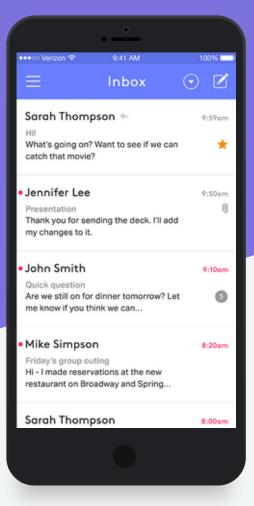


\*Grayed out links

# AOL's Alto Mail app

In May, <u>Verizon purchased AOL</u> for over \$4 billion. In October, AOL reintroduced its former webmail app, <u>Alto,</u> as a mobile one.

Alto aims to solve the problem of multiple inboxes. It supports all major free email providers, allowing users to access multiple accounts in one inbox and easily switch between them.

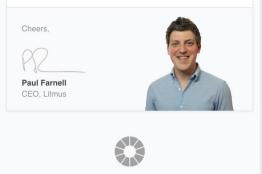


# PINCH AND ZOOM FUNCTIONALITY

The pinch and zoom functionality available in the Alto app for Android allows users to expand the emails in their messaging list to include more text, meaning users don't have to click into an email to view a large portion of the message. The goal here, according to AOL's SVP of Communications, Dave McDowell, was for users to "not even have to open or click their emails" to see their messages.

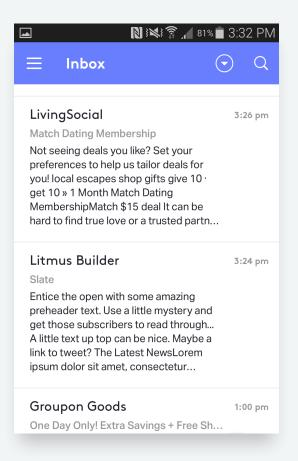
# ★ <</td> €:28 PM 46% ■ < All Inboxes</td> ▲ ■ customers and partners, that this could happen.

Together we'll continue to lead the industry and bring the next generation of email design and analytics tools to fruition. We couldn't be happier to have you along for the journey.



#### 675 Massachusetts Ave. Cambridge, MA 02139, USA View as a webpage

You're receiving this email because you have asked to be notified of <u>Litmus</u> updates. If you'd prefer not to receive occasional emails from us, you can <u>change your notification preferences</u>.



# ACTION ITEM: OPTIMIZE YOUR PREVIEW TEXT

Pinch and zoom functionality means there is more real estate for preview text. This translates to an opportunity for marketers to get clever with their **preview text messaging**.

# DISPLAYS BLUE LINKS FOR DATES AND LOCATIONS

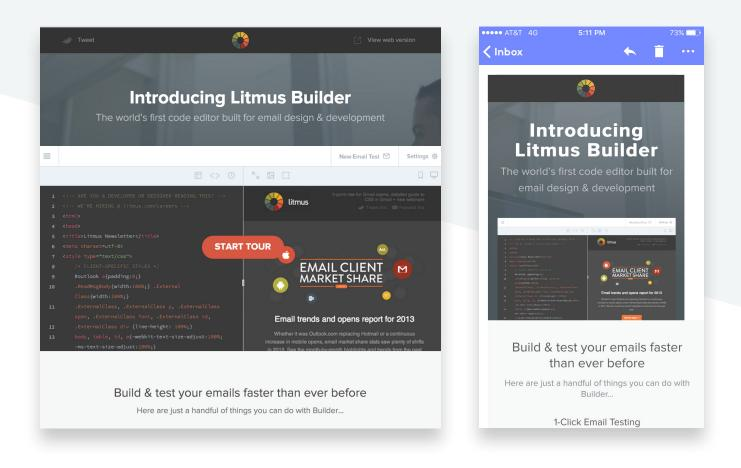
Alto appears to have the same blue links issue as iOS, and will automatically link dates, phone numbers, and locations in the email.

#### ACTION ITEM: VERIFY BLUE LINKS AREN'T REDUCING LEGIBILITY

Unfortunately, the **wrapper hack for iOS** does not work for removing blue links in Alto. No fix was found in initial testing of the app. As a result, preview your email in Alto to ensure that back-to-back blue links, or blue links on dark backgrounds, aren't causing legibility issues.

## NO SUPPORT FOR INTERACTIVE ELEMENTS

Like many other mobile inboxes, Alto won't support your *interactive elements* such as :checked.



#### ACTION ITEM: ALWAYS HAVE FALLBACKS IN PLACE

If you're already testing for mobile, you're already aware of the lack of support for interactive elements. Be sure to use proper fallbacks if you're using these techniques.

|                                 | Ŋ 3 💐 🗊 🔏 82% 🗖 3:26 PM                                     |
|---------------------------------|-------------------------------------------------------------|
| ÷                               | i i                                                         |
| Slate                           |                                                             |
| Litmus Builder<br>to Me details | Wed, 3:24 pm                                                |
|                                 |                                                             |
| Show images                     | Always show from sender                                     |
| Logo                            | A little text up top can be nice.<br>Maybe a link to tweet? |
| Insert alt text here            |                                                             |

## **BLOCKS IMAGES BY DEFAULT**

Like AOL's webmail client, Alto **blocks images by default**. However, it does give users the ability to alter their image blocking preferences.

## ACTION ITEM: USE DEFENSIVE DESIGN TECHNIQUES

Since Alto blocks images by default, you should use defensive design tactics, like **ALT text**, styled ALT text, background colors, and HTML text rather than graphical text. With these techniques your emails will be actionable and legible in Alto regardless of whether images are enabled or not.

# SEE WHICH IMAGES ARE MISSING ALT TEXT

Preview your email with images off and get notified if you're missing ALT text with Checklist.

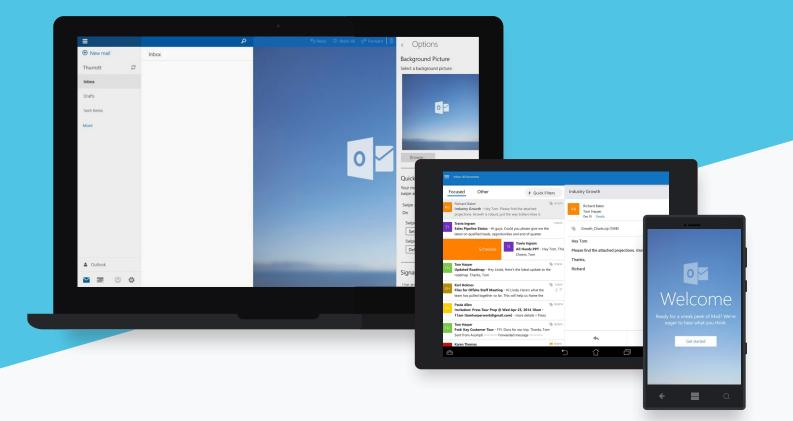
#### Run a Checklist →

Already have an account? Login

| Alt Text Preview |                                                                                     |
|------------------|-------------------------------------------------------------------------------------|
|                  |                                                                                     |
|                  |                                                                                     |
|                  | Limus                                                                               |
|                  | Sign Up Blog Contact                                                                |
|                  | %%SUBJECT%%                                                                         |
|                  |                                                                                     |
|                  | new Litrus, Checklist feature! Thanks for coming<br>to our Email Design Contenence. |
|                  | HERE'S A CALL TO ACTION                                                             |
|                  |                                                                                     |
|                  | Drive Mare                                                                          |
| Alt Text -       | Image Poth -                                                                        |
| Empty            | o.gif                                                                               |
| Missing          | checklist_9.png                                                                     |
| Contact Us       | footer_lofa.jpg                                                                     |
| Drive            | icon1_2.jpg                                                                         |
| Facebook         | icon5_6.jpg                                                                         |
| Google+          | icon2_3,jpg                                                                         |
| Litmus           | Ikmus-logo_0.png                                                                    |
|                  |                                                                                     |

# Windows 10: Universal Outlook app

The latest version of Windows launched in July 2015 and comes with a new app, Outlook Mail, as its default email client. This email app is "universal," meaning that it's the same app across desktop, smartphones, and tablets. While this helps maintain consistency across platforms, it comes with many headaches for email designers (it uses Microsoft Word as its rendering engine—yes, even on Windows Phone).



# OUTLOOK DESKTOP ISSUES REFLECTED IN MOBILE SPACE

James White of James' Blog found that while Outlook Mail on desktop is similar to its **predecessors**, it's a **major step back** from Windows Phone 8. It has brought many of its desktop issues to the mobile space. For example:

- Images are scaled incorrectly
   No support for divs
  - No media query support
- No HTML5 support

No CSS3 support

In addition, there are viewport issues on mobile, where content doesn't scale to the device width, providing subscribers with a poor email experience.

This issue is only prevalent on mobile devices, since the desktop has a large viewport. Marketers with a large mobile audience should consider this issue and act accordingly.

#### ACTION ITEM: USE MOBILE-FRIENDLY LAYOUT

The combination of viewport issues and a lack of support for media queries means you should use mobile-friendly elements in your emails. Take advantage of large text, touch-friendly buttons, and a single-column design to provide your subscribers with the best experience possible.

#### ACTION ITEM: USE TABLE-BASED HTML

Due to its lack of support for CSS properties like display, float, width, height, margin, and padding, table-based HTML is necessary for optimization in the universal Outlook app, just like it's necessary for Outlook 2007 and later versions.



5

\$

6

James, download the

Ì

→



# ACTION ITEM: HAVE PROPER FALLBACKS IN PLACE FOR ADVANCED HTML AND CSS TECHNIQUES

If your emails utilize advanced techniques, like HTML5 or CSS3, be sure to have proper fallbacks in place as these are not supported in Outlook Mail.

# DIFFERENT RENDERING ENGINES FOR OFFICE 365 AND EXCHANGE ACCOUNTS

Expect rendering differences for subscribers using an Office 365 or Exchange account with Outlook Mail. In these cases, Mail will use the rendering standards of the Exchange ActiveSync protocol rather than Microsoft Word.

James White explained that "it supports basic HTML to a similar level of the Word engine, but has <u>even less CSS support than Microsoft</u> Word." For example:

- CSS in the <head> is not supported
- No support for @import
- No external CSS support
- VML will not work



# iOS 9 9

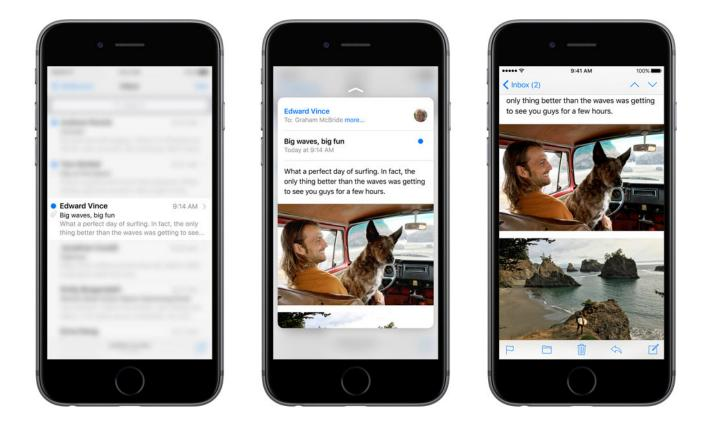
In September 2015, Apple released the latest version of their mobile operating system, **iOS 9.** This updated operating system added support for a few new CSS properties—and introduced a few new changes that are bound to frustrate email professionals.

|                  | •                                  |                                                                      |
|------------------|------------------------------------|----------------------------------------------------------------------|
| ●●○○ AT&T 4G 🔆   | 5:06 PM                            | 74% 🔳                                                                |
| Gmail            | Inbox                              | Edit                                                                 |
| Plus, our newe   |                                    | Yesterday ><br>pring<br>clearance deals.<br>WEB SPECIAL              |
| It's Tea Time, A | II The Time!                       | Yesterday ><br>the ALOHA Es<br>ages in this em                       |
|                  | AIL IN YOUR BRO                    | Yesterday ><br>Winning "The Li<br>OWSER                              |
|                  | nspiration for yo                  | Yesterday ><br>ur inbox from the<br>twork dedicate                   |
| Free Shipping    | ootball Weekend<br>& Returns on Ap | Yesterday ><br>d - 4 Teams Left<br>parel* Trouble<br>Never miss an e |
|                  | Can Eat Everyda                    | Yesterday ><br>ay<br>trouble opening                                 |
|                  | ,                                  | ,                                                                    |

## PEEKS AND POPS

The iPhone 6s and 6s Plus feature 3D Touch, which adds pressure sensitivity to the latest iPhones and introduces two new interactions: peek and pop.

When scrolling through the inbox, users can now use a light press to "peek" at an email, which opens the email itself in a modal window. Using that same touch, they can then press harder to "pop" into the email itself and see the entire email, just like opening it normally.



#### ACTION ITEM: KEEP A CLOSE EYE ON IOS ENGAGEMENT METRICS

Since "peeking" at an email loads the images contained within, peeks will count as opened emails. However, even though opens are registered, engagement could easily drop for campaigns if subscribers are just "peeking" at—and not reading—your campaigns. If you're seeing your engagement rates dropping, consider revamping your content, optimizing your inbox view, and ensuring your messages are mobile-friendly.

# MONITOR YOUR ENGAGEMENT RATE

See how long each subscriber spent reading with Email Analytics.

#### Start tracking your campaigns +

Already have an account? Login

## **BETTER SUPPORT FOR RESPONSIVE IMAGES**

The biggest news is that iOS 9 now has better support for responsive images in email using the HTML srcset attribute. This allows designers to reference multiple images for an email campaign and automatically display the appropriate image for a specific device size.

While srcset has had support since iOS 8, it was limited to specifying different images based on the pixel density of a device. Now, designers can specify the width of a screen size to trigger the different images, making srcset much more flexible.

#### ACTION ITEM: PROGRESSIVELY ENHANCE YOUR IMAGES

You can declare the usual HTML src for an image, and then progressively enhance the experience with responsive images for any clients that support srcset.

<img src="http://path.to/image.jpg" srcset="http://path.to/ image-small.jpg 320w, http://path.to/image-medium.jpg 720w" alt="responsive FTW" />

Using code similar to the above, you can now serve multiple images to fit different scenarios. This is a huge win for email development and should open up some interesting possibilities for controlling content across a wide range of screen sizes.

# Advanced CSS support

Litmus Community member <u>Rémi Parmentier</u> uncovered that iOS 9 supports both the @supports CSS declaration and the backdrop-filter property.

# SUPPORT FOR @SUPPORTS CSS DECLARATION

Similar to media queries, @supports allows you to test certain conditions of an email client. In this case you can test whether or not that client supports a specific CSS property and, if it does, make use of it in an email.

# ACTION ITEM: USE PROGRESSIVE ENHANCEMENT

Progressive enhancement involves providing advanced functionality in environments where it's supported. The @supports addition in iOS 9 is a nice update for those looking to progressively enhance campaigns all while keeping their code clean and manageable.

# SUPPORT FOR BACKDROP-FILTER IN CSS

iOS 9 also supports the backdrop-filter property, which allows you to apply certain effects to elements that are behind the element you are targeting. For example, a practical application of this would be to blur the background image behind a block of text, increasing the readability of the text in the process. You can also do things like make the background grayscale or change its hue using backdrop-filter.

# ACTION ITEM: EXPERIMENT WITH ADVANCED CSS TECHNIQUES

IOS has historically had great support for HTML and CSS. And, in this latest version, there has been support added for even more advanced techniques, like the backdrop-filter. Experiment with advanced HTML and CSS attributes like this to see if your subscribers are more engaged with your emails—but be sure to always have proper fallbacks in place for where these properties aren't supported.

# No support for <video> tag

Like its predecessor, iOS 9 does not support the video tag.

## ACTION ITEM: RETHINK YOUR VIDEO STRATEGY

If you're relying on the tag for playing media in an email, try an alternative solution, like using a still image with a play button that links to a landing page.

# Added padding on full-width backgrounds

**Nicole Merlin,** Founder of Email Wizardry, discovered that Mail is now adding padding to both the left and right side of email campaigns. While not apparent on all emails, emails using full-width background colors will render with a narrow strip of white space on either side of the campaign.

#### ACTION ITEM: TEST YOUR DESIGNS IN IOS 9

While there hasn't been a definitive fix for this quirk yet, a few ideas were floated over on the **Community thread.** In the meantime, be sure to preview your emails in iOS 9 before sending.

# **TEST YOUR DESIGNS IN IOS 9**

Preview your campaigns in iOS 9 on iPhone 6s and iPhone 6s Plus with Litmus.

#### Start testing →

Already have an account? Login

## GENERAL SIBLING SELECTOR (~) IS NOT ALWAYS SUPPORTED

In iOS there is a bug with the CSS general sibling selector, which is commonly used to build interactive email campaigns. Litmus Community members **Rémi Parmentier** and **Justin Khoo** have both reported that the general sibling selector ~ is not supported on iOS 9 when used with the :hover or :checked pseudo class selectors.

A lot of interactive emails use pseudo classes to check whether or not something has happened in an email and style elements appropriately depending on the state. However, this bug will cause formerly interactive emails to be static.

#### ACTION ITEM: USE THE ADJACENT SIBLING SELECTOR (+) INSTEAD

Luckily, Justin discovered a fix for this issue. Simply replace the general sibling selector  $\sim$  with the adjacent sibling selector +.

Although not as flexible as the less-specific general sibling selector, it achieves the same results.

## **ISSUES WITH ZOOMING**

Remí also uncovered an issue where emails will automatically zoom to fit the device's screen width. While this feature is great in theory, it can have some undesirable effects depending on how your email is built.

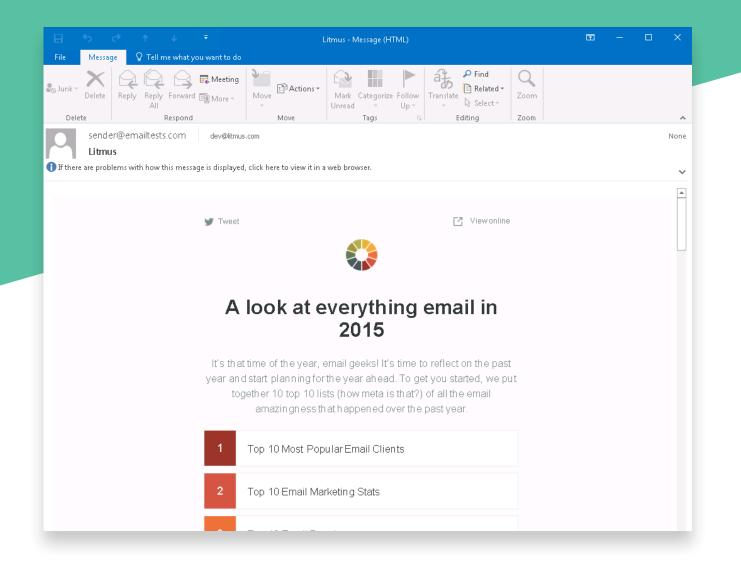
#### ACTION ITEM: UPDATE YOUR FIXED-WIDTH DESIGNS

This issue isn't likely to affect email campaigns using more modern, responsive techniques. However, unexpected zooming behavior may affect fixed-width emails. Try using min-width instead of width, and be sure to update your fixed-width desktop emails.

# Outlook 2016 💵

In September 2015, Microsoft launched the latest version of their Outlook client—Outlook 2016. Unfortunately, it hasn't changed much from its predecessors. Like Outlook 2007, 2010, and 2013, Outlook 2016 renders emails using Microsoft Word, which has poor support for HTML and CSS and has a ton of frustrating quirks.

Despite industry efforts to convince Microsoft to fix Outlook, support (or lack thereof) for HTML and CSS has remained virtually unchanged since Outlook 2007 was first released.



# **RENDERING IN OUTLOOK 2016**

More recent versions of Outlook (2007-2016) have poor support for HTML and CSS and include a number of quirks to keep in mind:

- No support for background images in divs and table cells
- No support for CSS float or position
- No support for text shadow
- No support for background images in
   Poor support for padding and margin
  - Poor support for CSS width and height
  - Problems with nested elements background colors

#### ACTION ITEM: USE TABLE-BASED DESIGNS

Due to its lack of support for many CSS properties, table-based layouts are a necessity for optimization in Outlook 2016.

×

<div style="width: 100%; float: left;">

Lorem ipsum blah blah</div>

border="0" width="100%" align="left">Lorem ipsum blah blah

#### ACTION ITEM: USE CONDITIONAL CSS TO TARGET OUTLOOK 2016.

It can be useful to target Outlook with specific styles. Fortunately, targeting various versions of Outlook is relatively easy using conditional CSS.

In this example, you'll see a conditional statement that contains

| [if gt mso 16]                                                                              |
|---------------------------------------------------------------------------------------------|
| <style type="text/css"></td></tr><tr><td> Specific Outlook Styles</td></tr><tr><td></style> |
| [endif]                                                                                     |
|                                                                                             |

an Outlook-specific CSS block. Conditional statements can be used to target Outlook in a variety of ways:

- **It** less than a specific version. **Ite** less than or equal to a specific version.
- gt greater than a specific version. gte greater than or equal to a specific version.

It's important to understand which versions you are targeting. Microsoft uses the following numbering scheme:

- Outlook 2000 = 9
- Outlook 2002 = 10
- Outlook 2003 = 11
- Outlook 2007 = 12 • Outlook 2013 = 15
- Outlook 2010 = 14
- Outlook 2016 = 16

In addition to conditional CSS, Outlook supports a variety of Microsoft-specific properties that you can use to your advantage if you're running into any particularly nasty bugs.





# <section-header>

## NO SUPPORT FOR ANIMATED GIFS

If you are using <u>animated GIFs</u> (a common technique), they will not animate within Outlook. Fortunately, Outlook still displays the first frame of animation.

#### **BLOCKS IMAGES BY DEFAULT**

Outlook 2016 blocks images by default. When images are blocked, ALT text is displayed. However, Outlook prepends a security message to the beginning of the text, effectively obscuring most meaningful ALT text.

# ACTION ITEM: OPTIMIZE FOR IMAGE BLOCKING

Since ALT text is basically meaningless in Outlook 2016, be sure to use lots of HTML text, which is always readable by subscribers, even if images are disabled.

# ACTION ITEM: OPTIMIZE YOUR FIRST FRAME

While GIFs won't play, the first frame does display. Keep any vital information visible in the first frame so your message is not lost.

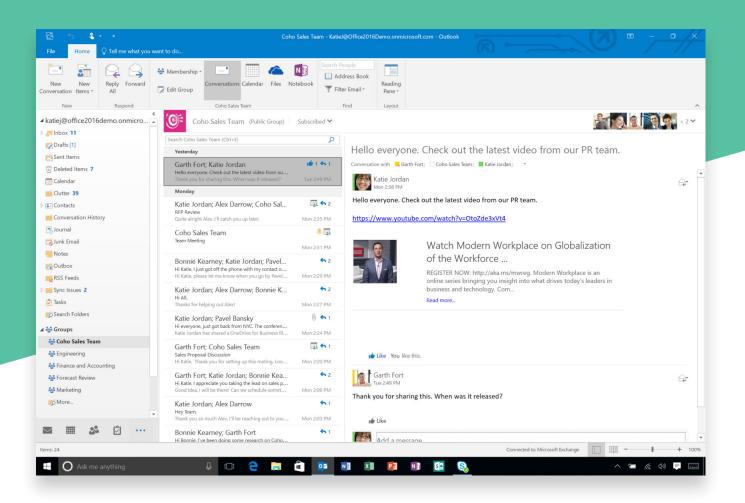
✓ Right-click here to download pictures. To help protect your privacy. Outlook prevented automatic download of this picture from the Internet. a responsive email about responsive emails "IOL" #someta
✓ Right-click here to download pictures. To help protect your privacy. Outlook prevented automatic download of this picture from the Internet. the rollercoaster of email opens
Gmail opens increase 243%
Tabs caused a decrease in Gmail opens in 2013, but there's been a

Get the stats  $\rightarrow$ 

dramatic reversal now that images are being downloaded automatically.

# THE INBOX VIEW

Outlook 2016 displays preview text after the from name and subject line in the inbox view.

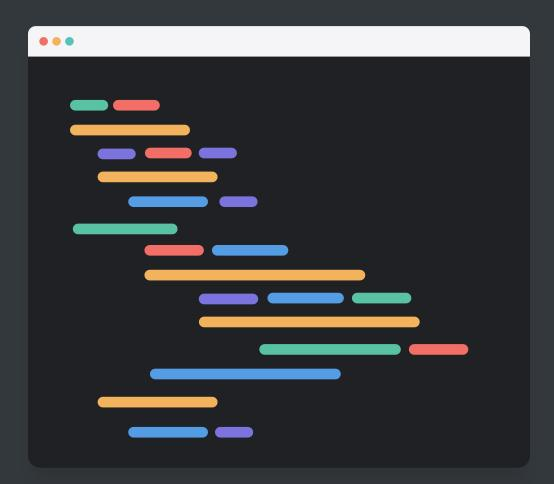


#### ACTION ITEM: USE PREVIEW TEXT TO YOUR ADVANTAGE

Use the preview text in Outlook 2016 to your advantage. Think of preview text as a "second subject line" and use similar strategies to improve your campaigns. Be useful, specific, and, if appropriate, have a sense of urgency. This is also an ideal place to add an additional persuasive element to encourage your subscribers to open.

Chapter 2

# EMAIL CLIENT UPDATES, CHANGES & FAREWELLS



# YAHOO!

# Yahoo! Mail starts supporting media queries

In February 2015, FreshInbox's Justin Khoo submitted a **bug** to Yahoo! Mail's user forum requesting they fix their CSS parser that was breaking media queries. Less than a month later they had implemented the fix (go Yahoo!).

With this update, Yahoo! Mail in the web interface and Yahoo! Mail's mobile app both support a limited set of media queries, as well as min-width and max-width filters. This is big news to the email community and a major show of support from the team behind Yahoo! Mail. Styles that prevent media queries (commonly seen as a hack using attribute selectors) from activating in Yahoo! Mail are no longer necessary after these updates.

However, Justin <u>discovered</u> that "max-device-width, min-device-width, -webkit-mindevice-pixel-ratio are not supported. It appears media queries with more than one filter are not supported either."

#### ACTION ITEM: RE-TEST YOUR TEMPLATES

Due to constant changes in CSS and HTML support, it's crucial to test every campaign.

# Gmail nixes the Promotions tab grid view

In March 2014, Gmail introduced Iarge graphics and infinite scrolling to the Promotions tab. This grid view displayed each email with a large featured image, sender name, subject line, and sender image. Preview text was no longer displayed.

| 🗆 × 🛛 C More ×     | = =                                                                                                                                                | \$ ·     |
|--------------------|----------------------------------------------------------------------------------------------------------------------------------------------------|----------|
| Primary            | * Social Promotions +                                                                                                                              |          |
| Airbnb<br>Ad ①     | Discover the world's most amazing places to stay<br>From penthouse apartments to castles to treehouses, Airbnb makes your travel dreams come true. | ×        |
| 🗆 🏠 Gilt           | Accent your outfit with plenty of color in bold sandals, platforms, high heels $Can`tsee$                                                          | 3:56 pm  |
| 🗌 🟠 Uber           | Get \$10 off your first ride with the promo code "UberGmail" - Get rides, when you need $t$                                                        | 2:33 pm  |
| 🗌 🚖 Etsy           | The marketplace we make together Shop directly from people around the world. View the                                                              | 1:15 pm  |
| 🗌 🏠 Good Eggs      | This Week's Picks: Local Kale, Clementines & King Salmon - Delivered! - Everything's o                                                             | 12:15 pm |
| 🗆 🏫 ESPN           | Watch Live Sports Events and ESPN Programs Online and on Mobile Apps Access to                                                                     | 9:15 am  |
| 🗌 🏠 TripAdvisor    | 10 hotels with incredible views - Sit back and enjoy the view - right from your hotel                                                              | 7:45 am  |
| 🗌 🏫 Seamless       | Lutz eat! Get 15% OFF today View this message in a web browser. Seamless: your food $\ensuremath{i}$                                               | 6:15 am  |
| 🗌 🚔 zulilly events | Shop the look: maxi skirts, blouses, sandals, and more   Up to 70% Off Shop the Look                                                               | 3:35 am  |

| Primary |                           | 🍰 Social                                    | Promotions                                     | +       |
|---------|---------------------------|---------------------------------------------|------------------------------------------------|---------|
| \$      | My Lola Ad (              | DICLA 100% Cotton Tampons - All Na          | atural Tampon Delivery. 2 For 1 Special, S     | ×       |
| ☆       | Homesearch.com Ad (       | Real Estate Auctions - Exclusive Inve       | ntory & No Buyer's Premium. See Home [         | ×       |
| 다 ☆ 🖻   | T.J.Maxx                  | Just arrived on our red carpet! - Great     | new jewelry is here! view: mobile   browse     | 4:25 pm |
|         | Bertucci's                | TEST Wildcard Weekend Carry Out             | Specials! - Problem viewing? Click here. B     | Jan 9   |
|         | Airfarewatchdog Hotel De. | Get Away for Less with These Hotel De       | eals - Deals selected for price, rating, & loc | Jan 9   |
|         | Scoutmob                  | this week's best, plus 20% off winter ac    | ccessories and holiday decor - inspired go     | Jan 9   |
|         | CheapOair                 | Price Drop! Fly from \$59.00 - Today Or     | nly - Prices on flights are dropping fast. Hu  | Jan 8   |
|         | COOLS                     | OH YOU PRETTY THINGS - FRIDA                | AY FINDS UP TO 60% OFF View this ema           | Jan 8   |
|         | Yipit Boston              | Free People - yipit Every Deal In Your      | City Change your preferences   Unsubscri       | Jan 8   |
|         | AFAR                      | 4 Warm, Sunny Vacations-All in the L        | J.S It's cold. Here's where to get some si     | Jan 8   |
|         | Tasting Table             | TT   Mid-Atlantic cuisine: It's a thing - J | eremiah Langhorne is all about the capital     | Jan 8   |
|         | Forever 21                | BRING YOUR A-GAME #F21Active -              | FREE SHIPPING ON ACTIVEWEAR PUF                | Jan 8   |
| 🗆 ☆ 🖻   | Eat24                     | Your Weekend Coupon - Every week w          | ve get tons of feedback about our Friday o     | Jan 8   |
|         |                           |                                             |                                                |         |

# However, about a year later, Gmail reverted back to the text-only format.

#### ACTION ITEM: OPTIMIZE YOUR INBOX VIEW

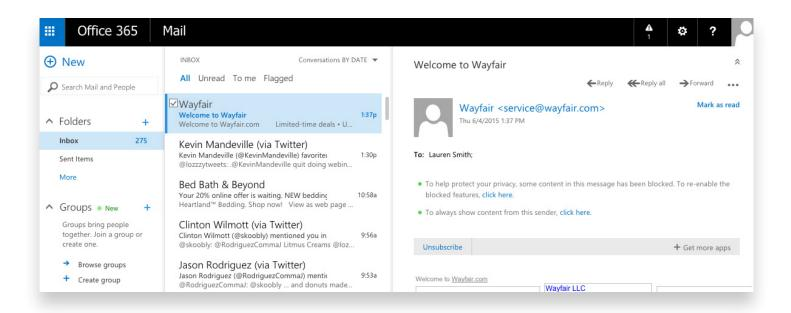
While the grid view put the spotlight on visuals, it looks like it's back to optimizing your from name, subject line, and preview text.



# Office 365 begins replacing Outlook.com

Microsoft has **a lot** of email apps. In an effort to align their myriad feature sets, the interface and infrastructure of **Outlook.com is being replaced by Office 365**. The rollout of this update began over summer 2015 to a small group of customers, and has since been made available through a broader audience through an opt-in program. It will eventually be rolled out to everyone.

With these changes, Microsoft will be replacing the technology and interface of Outlook.com with Office 365 / Outlook Web Access (OWA). The Outlook.com name will remain, but the technology under the hood will be significantly updated to reflect a similar level of HTML and CSS support (and therefore rendering capabilities) that is currently behind Office 365.



# LACK OF SUPPORT FOR ADVANCED TECHNIQUES

While OWA historically had **rendering issues** that rival those commonly found in Outlook 2007-2013, Litmus Community member **James White** noted that significant improvements have been made. For example, OWA now supports **animated GIFs.** 

However, there is still room for improvement for more advanced techniques. For example, it lacks support for **HTML5** video backgrounds and for **CSS3**.

#### ACTION ITEM: USE PROPER FALLBACKS

If you're using advanced techniques, like HTML5 or CSS3, be sure to have proper fallbacks in place—especially if you're seeing a large percentage of your audience opening on Office 365/OWA.

Gmail

Outlook.com

Office 365

Yahoo! Mail

**AOL Mail** 

## ARE YOUR SUBSCRIBERS OPENING IN OFFICE 365/OWA?

Use Litmus Email Analytics to discover where your subscribers are opening your emails—and where you should focus testing efforts.

#### Discover your audience $\rightarrow$

Already have an account? Login

## UPDATED INBOX VIEW

The inbox view emphasizes the from name followed by the subject line, and then preview text.

While the subject line and preview text are the same size, the subject line is a slightly darker shade than the preview text. The subject line also appears bold and blue when an email is unread, making it stand out even more.

In addition, both the subject line and **preview text** comprise one line of text in the inbox. The subject line is made up of approximately 45 characters, while the preview text is a bit longer at about 50 characters.

|                                                    | on (@josh_wo     | Twitter)<br>rks) favorited one<br>adeville quit doing webin     | 1:39p  |
|----------------------------------------------------|------------------|-----------------------------------------------------------------|--------|
| Wayfair<br><del>Welcome to V</del><br>Welcome to W |                  | Limited-time deals • U                                          | 1:37p  |
|                                                    | ille (@KevinM    | a Twitter)<br>andeville) favoritec<br>ndeville quit doing webin | 1:30p  |
|                                                    | ne offer is wait | ting. NEW bedding<br>now! View as web page                      | 10:58a |
|                                                    |                  |                                                                 |        |

#### ACTION ITEM: OPTIMIZE THE INBOX VIEW

This updated inbox view puts the most emphasis on the from name. Be sure to use a from name your subscribers recognize, as this is not only the first information displayed, but the largest, too.

Since subject lines appear blue and bolded when a message is unread, make sure to grab your subscriber's attention with a compelling subject line. There are several <u>subject line optimization</u> <u>strategies</u> you can test—such as character counts, asking questions, and leveraging localization—to see how subscribers respond.

While the preview text is third in terms of hierarchy, it's first in terms of character count, boasting more real estate than either the from name or the subject line. We recommend optimizing this text to increase email performance.

# **IMAGE BLOCKING QUIRKS**

Similar to Outlook.com and Hotmail, OWA has a few **image blocking** quirks.

• "To help protect your privacy, some content in this message has been blocked. To reenable the blocked features, click here."

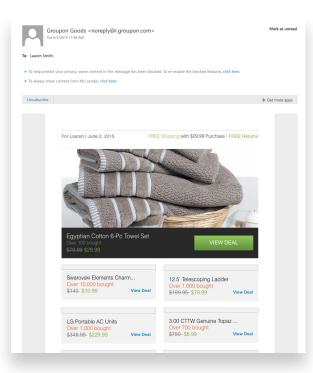
• "To always show content from this sender, click here."

| (Reply Reply all ) Forward Mark as read Mark as read To: Lauren Smith: • To always show content from this sender, click here. • To always show content from this sender, click here. Unsubscribe + Get more apps Welcome to Wayfair com Welcome to Wayfair                                | Welcome to Wayfair                                                                     |              |                          | *               |
|-------------------------------------------------------------------------------------------------------------------------------------------------------------------------------------------------------------------------------------------------------------------------------------------|----------------------------------------------------------------------------------------|--------------|--------------------------|-----------------|
| To: Lauren Smith;  To: Lauren Smith;  To: help protect your privacy, some content in this message has been blocked. To re-enable the blocked features, click here.  To always show content from this sender, click here.  Unsubscribe + Get more apps  Weicome to Wayfair.com Wayfair LLC |                                                                                        | ← Reply      | <b>≪</b> Reply all       | →Forward •••    |
| To help protect your privacy, some content in this message has been blocked. To re-enable the blocked features, click here.     To always show content from this sender, click here.  Unsubscribe + Get more apps  Welcome to Wasfair.com Wayfair LLC                                     |                                                                                        |              |                          | Mark as read    |
| To always show content from this sender, click here.                                                                                                                                                                                                                                      | To: Lauren Smith;                                                                      |              |                          |                 |
| Unsubscribe + Get more apps                                                                                                                                                                                                                                                               | To help protect your privacy, some content in this message has been blocked. To re-en- | able the blo | :ked features, <b>cl</b> | ick here.       |
| Weicome to Wayfair.com Wayfair LLC                                                                                                                                                                                                                                                        | • To always show content from this sender, click here.                                 |              |                          |                 |
| Weicome to Wayfair.com Wayfair LLC                                                                                                                                                                                                                                                        |                                                                                        |              |                          |                 |
| Waylair LLC                                                                                                                                                                                                                                                                               | Unsubscribe                                                                            |              |                          | + Get more apps |
| Welcome to Wayfair                                                                                                                                                                                                                                                                        |                                                                                        |              |                          |                 |
| Welcome to Wayfair                                                                                                                                                                                                                                                                        |                                                                                        |              |                          |                 |
|                                                                                                                                                                                                                                                                                           | Welcome to Wayfair                                                                     |              |                          |                 |
|                                                                                                                                                                                                                                                                                           |                                                                                        |              |                          |                 |
|                                                                                                                                                                                                                                                                                           |                                                                                        |              |                          |                 |
|                                                                                                                                                                                                                                                                                           |                                                                                        |              |                          |                 |
|                                                                                                                                                                                                                                                                                           |                                                                                        |              |                          |                 |

When either option is selected, images display. If you choose to "always show content from this sender," images will automatically display from that sender moving forward.

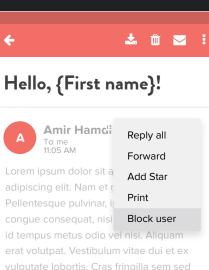
We also noted instances where some images were blocked, while others displayed in the same email.

After doing some digging, it looks like OWA's preprocessor is changing any img src= to img blockedimagesrc=, causing an image to be blocked unless the subscriber chooses to download images. However, the preprocessor is skipping background images in table cells. In theory, even though OWA blocks images by default, if you set your images as background images in a **cell**, then they will automatically display.



## ACTION ITEM: OPTIMIZE FOR IMAGE BLOCKING

As a result of OWA's quirky image blocking and the many other clients that block images by default, it's always a good idea to defensively design messages. Be sure to use ALT text (or **styled ALT text**, which is supported in OWA) and a proper balance of HTML text and imagery to ensure your message gets across even when images are off.



## Gmail launches new "block" option

In September 2015, Gmail **rolled out new "block" functionality** to all Gmail webmail and Android Gmail app users, giving consumers yet another option to rid their inboxes of email they don't want.

With this addition, there are now five ways Gmail users can say "I don't want this email." In order from least to most severe, they are:

- 1 "Delete" the message
- <sup>2</sup> "Unsubscribe" from the sender's emails through Gmail's native "unsubscribe" link, when available, which conveys the opt-out request to the sender
- <sup>3</sup> "Block" the sender so that, in Gmail's words, you "never see messages from this person again"
- \*Report spam" from the sender, which directs future messages from the sender to your "spam" folder and potentially makes it more difficult for the sender to get email delivered to other
   Gmail users
- **5** "Report phishing" by the sender

When a subscriber "blocks" a sender it means they'll never see an email from that sender again. This option appears to be an attempt to give users a new, more accurate way to express their displeasure with a brand, one that doesn't rely on the brand to honor an opt-out, but doesn't tarnish the brand's sender reputation by reporting it as spam or phishing.

The upside is that the new "block" option should reduce spam complaints because some subscribers who would have previously clicked "report spam" will now click "block" instead. The downside is that the "block" button may have created a new lower bar for ISP intervention, so some subscribers who might have previously clicked "unsubscribe" will now click "block" instead.

|                       |                                                  | <b>- Q</b>       |                      |               |
|-----------------------|--------------------------------------------------|------------------|----------------------|---------------|
| ÷ 🛛                   | Add                                              | More - Boomerang |                      |               |
| Do You, Better: Enter | to Win Inbox x                                   |                  |                      | 0 2           |
| General Assembly <    | hello@hello.generalassemb.ly> <u>Unsubscribe</u> | 3                | :05 PM (2 hours ago) | )☆ <b>*</b> ▼ |
| 🤑 GENER               | AL ASSEMBLY                                      | Learn            | On Campus            | Online        |
|                       |                                                  |                  |                      |               |
|                       | Your Chance to Win                               |                  |                      |               |
|                       |                                                  |                  |                      |               |

#### ACTION ITEM: MAKE UNSUBSCRIBING EASY

If subscribers can't easily spot your opt-out link, some will simply block your message or mark it as spam. If your unsubscribe link is buried in small gray type, it's time to break it out on a line by itself with larger, easier-to-read type.

In addition, add the <u>"list-unsubscribe" header</u> and Gmail will, in certain circumstances, place an "Unsubscribe" link after your sender name and sender email address.

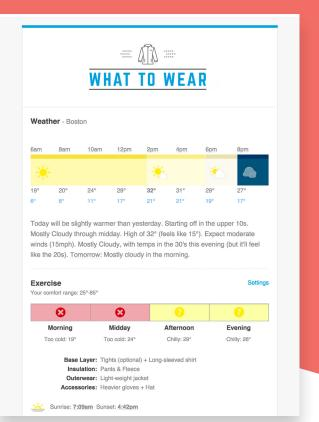
While this link allows subscribers to skip your opt-out process—including the preference center, if you use one—it's still preferable to getting a block or spam complaint.

#### ACTION ITEM: MAKE YOUR PREFERENCE CENTER MORE VISIBLE AND ACCESSIBLE

Often times, a subscriber would be happy to continue receiving emails if only they could receive messages less often or on different topics. Many opt-out processes are now managed in preference centers, but as more subscribers rely on ISPprovided opt-out methods, marketers can't use their preference centers as a last resort anymore.

Be proactive with your preference centers. Key moments in the subscriber lifecycle are the perfect time to get your subscribers to update their preferences.

#### If you are unable to see the To ensure delivery to your inbox, please add info@j Fab. you're designed to.® Shop Now ゝ How Often Do You Want To Hear from Us? We want you to LOVE your experience with Fab. That's why we put you fully in control of your inbox My Email Prefe Sales Reminder Fri Mon Tues Thurs Sat Sun Wed Daily Sales e # e . e . T Weekly Shops S 119 ø 🚅 **S** 🕀 s 💥 81 0N 0 Neekly Preview A My Orders when the order ships. Email me who Also, email me > Inspiration Ema com Email me when s Faves my design Email me when togs my design On Of 0 On 00 About Help Contact Us Return Policy Shipping Terms Privacy veerived this email because you are registered on <u>fab com</u> with the email address: <u>wordon@email.com</u>. We respect your privacy. View our <u>privacy policy</u>. If you believe this has been sent u in error, please safely <u>unsubscribe</u>. Fab.com Inc. 254 West 31st Street, 6th Floor New York, NY 10001



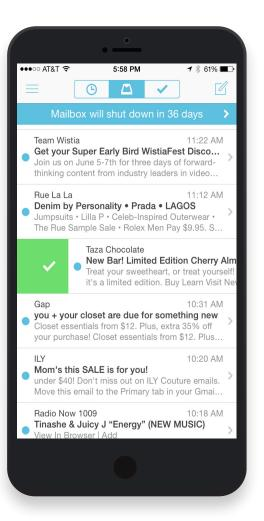
#### ACTION ITEM: SEND MORE RELEVANT MESSAGES

The arrival of the "block" button should be yet another reminder that marketers need to send more messages that are **contextually aware**, making use of segmentation, personalization, dynamic content, triggered messaging, and other tools and techniques to create better subscriber experiences.



### Dropbox announces it's shutting down the Mailbox app

While 2015 brought the addition of new email apps, it also brought an end to others. In early December, Dropbox announced it will **shut down its Mailbox app** on February 26, 2016.



Before Mailbox launched in 2013, over 1 million people had signed up to try it. When it debuted it was one of the most innovative apps in the market, introducing "swipe" actions to archive and delete messages.

So, what happened? Mailbox stopped innovating. Dropbox's focus was no longer on Mailbox. With so many email apps available—and the majority of mobile email users using the default mail app on their phone—staying stagnant isn't possible. To stay in the business, email apps have to provide an email experience like no other—one that encourages people to download your app, and continue using it.

#### ACTION ITEM: TAKE A COFFEE BREAK

It's one less client you have to worry about optimizing for.

Chapter 3

### EMAIL DELIVERABILITY, SECURITY & SPAM NEWS



# ISPs reveal that clicks don't affect deliverability

ISPs factor many decisions into determining whether an email is filtered or not—including how many times a sender was marked as spam or blocked, and how engaged subscribers are with a brand's emails. During the Email Evolution Conference in February 2015, an ISP panel consisting of representatives from Gmail, Outlook.com, AOL, and Comcast revealed that <u>clicks don't affect</u> <u>deliverability.</u>

While not news to those in the deliverability space, it surprised many email marketers and made them question the importance that's been placed on engagement metrics. Typically, as email marketers we define engagement by opens and clicks (and <u>read rate</u> if you're using Litmus!)—but why would we do that if ISPs don't count clicks to measure engagement on their end?

#### ACTION ITEM: DON'T IGNORE CLICKS

ISPs are careful not to reveal too much about their filtering algorithms in order to keep spammers guessing. And, there are a lot of factors that go into their filtering algorithms. In fact, Gmail's Sri Somanchi revealed that the company uses "literally <u>hundreds of signals</u> to decide whether an email should go to the inbox or the spam folder."

Some of these signals include deleting an email without opening it, adding the sender to the address book, marking an email as not junk, and spam complaints—all of which are metrics that marketers cannot see.

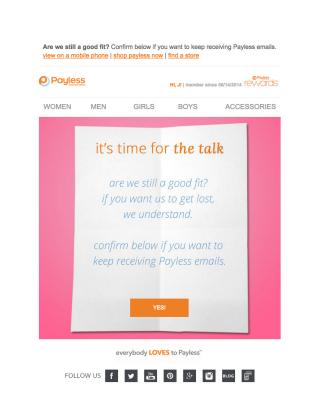
While click rates may not affect deliverability, they do offer marketers partial visibility into what ISPs are seeing. Click rates are a metric that marketers have access to—and a drop in clicks may coincide with a drop in deliverability, so keep your eye on your click rates.

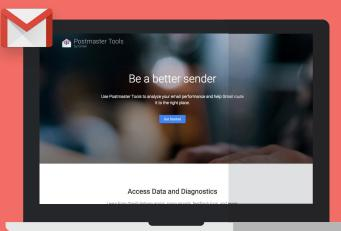
#### ACTION ITEM: BOOST YOUR LIST ENGAGEMENT

When it comes to keeping your subscribers engaged, make sure you're only sending to those that have specifically opted-in to receive communications, and that you are segmenting your lists based on subscriber activity, interests, and the like. The more relevant a communication is, the more likely your subscribers are to engage with your emails.

In addition, try to re-engage your inactive subscribers. Track which subscribers are unengaged and reduce your email frequency to them. You can try a win-back campaign, or a repermission campaign, and if they don't respond positively to those communications, then remove them from your lists.

While removing people from your lists isn't ideal, it's better than the deliverability issues that may result from an unengaged list.





### Google launches Gmail Postmaster Tools

In July 2015, Google launched Gmail Postmaster Tools,

which helps "qualified high-volume senders analyze their email, including data on delivery errors, spam reports, and reputation." The goal of this tool is simple: get wanted mail to the inbox and put spam where it belongs.

Once you set up Gmail Postmaster Tools, you'll gain access to <u>7 dashboards</u> which shows traffic from emails that have passed SPF or DKIM:

- **1 Spam Rate Dashboard:** Shows the volume of user-reported spam vs. email that was sent to the inbox. Only emails authenticated by DKIM are eligible for calculation.
- 2 **Domain Reputation Dashboard:** Shows whether the Gmail filter may mark emails from that Domain as spam.
- **3 IP Reputation Dashboard:** Shows whether the Gmail filter may mark emails from that IP as spam.
- Feedback Loop: This dashboard only displays for senders that have implemented the <u>Gmail</u>
   <u>Spam Feedback Loop</u> (FBL). It has two distinct graphs:
  - Average FBL Spam Rate Graph: Shows the average spam rate across all identifiers flagged by FML on any given day over time.
  - Identifier Volume Graph: Shows the number of unique identifiers flagged by FML per day over time.

- **5** Authentication Dashboard: Shows the traffic that passed SPF, DKIM, and DMARC. It displays all of the received traffic that attempted authentication.
- **6 Encryption Dashboard:** Shows the transport layer security (TLS) encrypted traffic vs. all mail received from that domain.
- 7 Delivery Errors Dashboard: Shows rejected or temporarily-failed traffic vs. all authenticated traffic coming from that domain. You can click on a data point to see the reason why the traffic was rejected or temporarily failed.


#### ACTION ITEM: GET ACCESS TO GMAIL POSTMASTER TOOLS

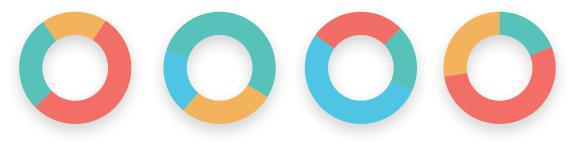
Gmail Postmaster Tools gives email marketers a major advantage by allowing them to check on their email performance to monitor trends over time and ensure that their messages are hitting their subscribers' inboxes. This gives marketers insights that they've never had before, and should be taken advantage of immediately.

To <u>set up</u> the Gmail Postmaster Tools, you have to add a CNAME or TXT DNS record. Google will then test these records on a recurring basis to verify ownership.

Once you're up and running, you can analyze each dashboard to look for key trends that are negatively or positively impacting your deliverability. The Delivery Errors Dashboard is particularly useful—you'll gain insights into exactly why your email was rejected, such as the email content is possibly spammy or the sending IP address has a low reputation. Chapter 4

### EMAIL CLIENT MARKET SHARE





#### **TOP 10 EMAIL CLIENTS IN 2015**

| 1  | iPhone            | 33% |
|----|-------------------|-----|
| 2  | Gmail             | 15% |
| 3  | iPad              | 12% |
| 4  | Google Android    | 10% |
| 5  | Apple Mail        | 8%  |
| 6  | Outlook           | 6%  |
| 7  | Yahoo! Mail       | 3%  |
| 8  | Outlook.com       | 3%  |
| 9  | Windows Live Mail | 2%  |
| 10 | Thunderbird       | 1%  |

Our 2015 market share data is derived from over 13 billion opens collected worldwide with **Email Analytics between** January 1, 2015 and December 31, 2015. It highlights worldwide trends across all industries and verticals.

As always, it's important to note that some email clients may be over- or underrepresented due to automatic enablement of images and/or image blocking.

#### ENVIRONMENT GROWTH (2011 - 2015)



#### See detailed environment growth stats

Over the course of 2015, mobile opens increased 17% to now represent 55% of opens. Webmail opens decreased 13% to end the year with 26% of opens, and desktop opens decreased 17% for a year-end 19% of total opens.

#### DO YOU KNOW YOUR AUDIENCE?

Open data for your subscribers is different than other companies' data. Use Email Analytics to determine email client open popularity for your audience.

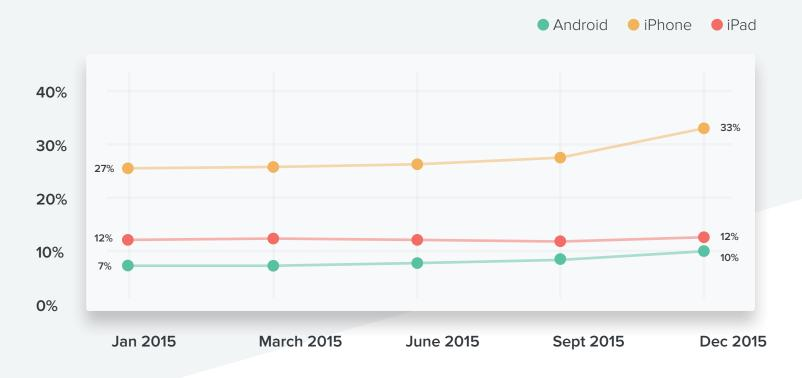
Discover your audience →

Already have an account? Login



#### MOBILE: ANDROID + IPHONE OPENS INCREASE; IPAD OPENS DECREASE

In 2015, Android opens increased 35% to represent 10% of opens, and iPhone opens rose from 27% to 33% of opens. Conversely, iPad opens decreased 5% over the course of the year and now only represent 12% of opens.



#### See detailed mobile stats

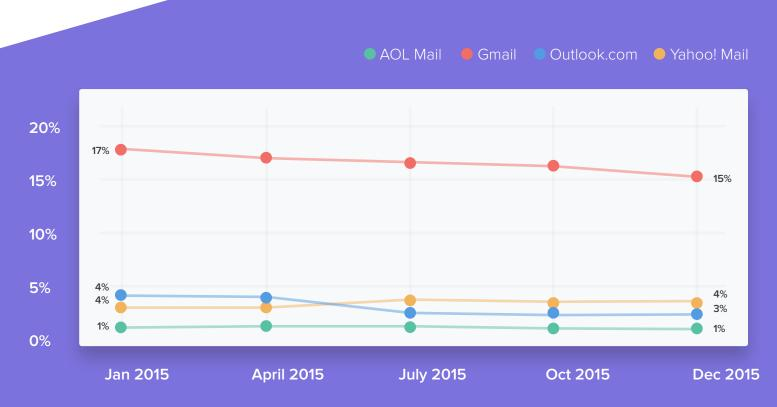
iPad opens have been on a continuous decline over the past year. It's probably no coincidence that the iPad's slump to 12% of opens has accompanied a **downturn in tablet sales**. As of Q4 2014, Apple had sold 12.3 million iPads, while Q4 2015 figures report sales of 9.8 million—a 20% drop.

While lower-priced tablets from Microsoft and Google may have impacted iPad sales and open figures, it's possible that other Apple products may be cannibalizing sales. For example, the dimensions of the iPhone 6 Plus may serve as a suitable tablet replacement—providing users with the ultimate "phablet.

#### WEBMAIL: ALL WEBMAIL APP OPENS DECREASE

In 2015, opens across all of the major webmail clients decreased:

- Gmail: Dropped 8% to 15% of opens
- Yahoo! Mail: Dropped 28% to 3% of opens
- Outlook.com: Dropped 42% to 3% of opens
- AOL Mail: Dropped 4% to 1% of opens



#### See detailed chart

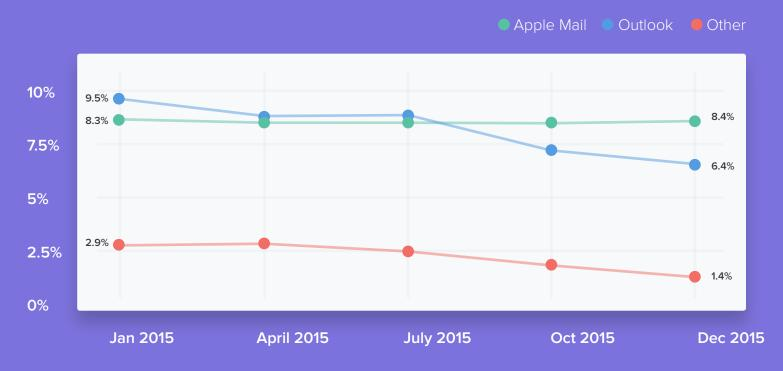
The fall in Gmail opens and subsequent rise of iPhone and Android opens may suggest users of the Gmail app are switching back to the native email apps on these phones. The Gmail app for iOS and Android each have notoriously poor support for responsive design, which can lead to a frustrating experience for users.

Gmail users may just prefer a better email reading experience. Android users also steadily adopted newer versions of the platform over the year. Version 5.x (Lollipop) grew in popularity while variations on Android 4.x (such as Ice Cream Sandwich and KitKat) declined.

It's likely that this move towards mobile is also affecting Yahoo! Mail and Outlook.com opens. Subscribers are likely using those apps on their phones, rather than in the actual webmail client, which would be **reported as a mobile open**, rather than webmail.

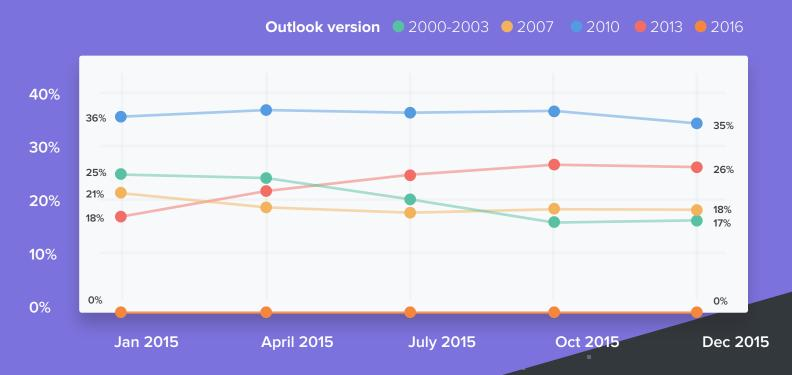
#### DESKTOP: OUTLOOK OPENS DROP DRASTICALLY

While the rest of desktop opens remained relatively stagnant in 2015, Outlook opens decreased 33% and now represent only 6% of opens.



See detailed chart

While the popularity of Outlook overall is on the decline, older versions of the desktop client—which also happen to have better HTML and CSS support—are being phased out in favor of newer versions. Outlook 2016 for Windows was released in September 2015 and has already seen some adoption, picking up over 5% of Outlook opens. Outlook 2013 also saw a 50% gain over the year, whereas Outlook 2003 dropped 35%.



See detailed chart

### **SEND BETTER EMAIL IN 2016**

As marketers and designers who spend our days planning, coding, testing, and executing email campaigns, it's our job to stay on top of the latest updates and advances—and to consistently optimize and improve our campaigns.

#### **OPTIMIZE FOR YOUR AUDIENCE**

While general email client open data is great for looking at trends, it's your audience that matters. With the addition of a small tracking code to your campaigns, **Email Analytics** generates a report of where your subscribers open your emails. Use that data to focus your testing efforts—and ensure your campaigns look great in inboxes where your subscribers are opening.

#### SPEND LESS TIME BUILDING AND MORE TIME INNOVATING

As evidenced by the variety and number of changes in this report alone, creating email can be hard. Litmus Builder makes it easier. Build your email in Litmus' webbased editor and get instant previews in 40+ email clients as you go. Every change updates your previews in real time, so you can build, test, and troubleshoot faster than ever before—and spend more time focusing on optimizing your subscriber experience.

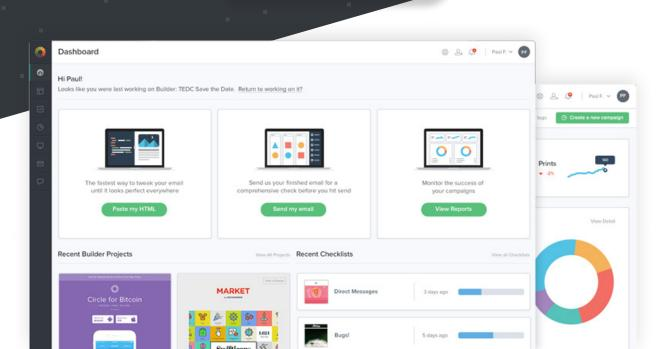
#### PUT YOUR BEST EMAIL FOOT FORWARD

Do you want the best results? Then you must send the best emails. Checklist combines 10 years of Litmus research and best practices help to optimize your from name, subject line, and preview text. See how your email appears in popular inboxes and get a checklist of improvements to ensure links, images, and tracking work properly.

### Start sending better emails today. Try Litmus free for 14 days.

No credit card required.

Send better email -





Litmus helps more than 250,000 marketers make email better. The web-based email creation, testing and analytics platform empowers marketers, designers and agencies to confidently deliver a superior subscriber experience. Litmus provides instant email previews and quality assurance tools across all major inbox providers, browsers, and devices, and features comprehensive analytics to help users quickly and easily build, test, troubleshoot and optimize every campaign.

Headquartered in Cambridge, Mass., with additional offices in London, Litmus has partnered with more than 250 major email service providers and agencies, including MailChimp, IBM Silverpop and BrightWave Marketing. For more information about Litmus and the latest email news and trends, visit <u>www.litmus.com.</u>



### in ABOUT THE AUTHOR

Lauren Smith is the Content Marketing Manager at Litmus. Whether it's blogging, writing ebooks, or tweeting, she's always on the lookout to help the world send better emails.



### ABOUT THE DESIGNER

Amir Hamdi is the Content Designer at Litmus with a passion for doodling, good movies,

nice cameras, and fast cars. 🖋 🖽 🛤 🖨 🙂